

Provide a transformative learning community that prepares students for advanced education, careers and purposeful living.









2026 SP2 goals and metrics

Goal 1: Binghamton University has a dynamic and transformative learning community.

Metric	Target
High Impact Practices (HIPs)	100% by 2026

Goal 2: Undergraduates seeking graduate degrees are prepared for the challenges of graduate school; students are prepared to enter the workforce and successfully navigate their own career choices.


Metric	Target
Placement rates	90% overall placement rate by 2026



2026 SP2 goals and metrics

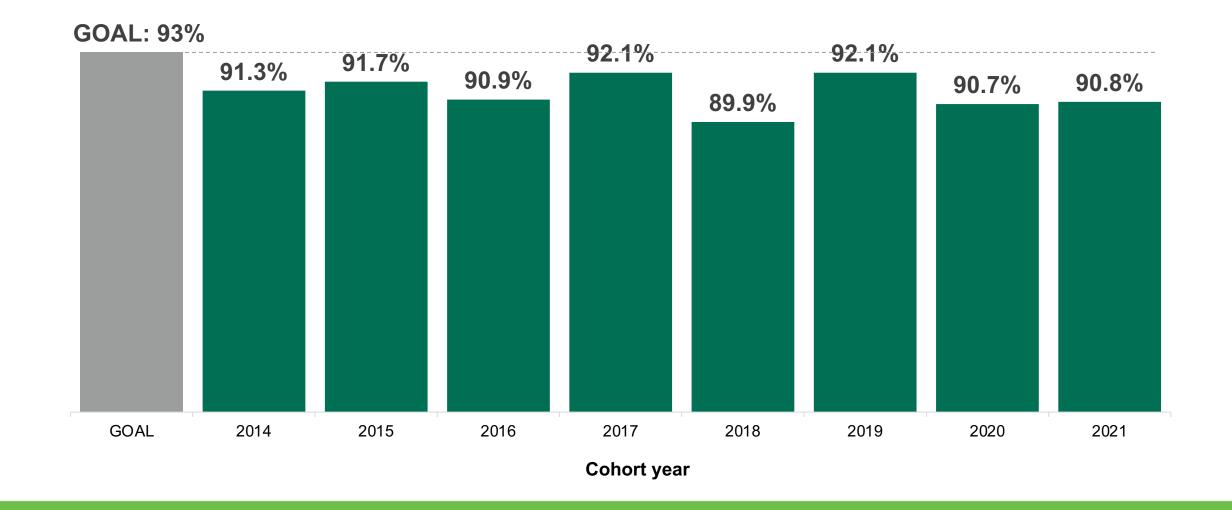
Goal 3: Undergraduate students graduate in 4 years.

	Metric	Target
Retention	1-year retention rate	93% by 2026
Grad 4-year	4-year graduation rate	75% by 2026
Grad 6-year	6-year graduation rate	85% by 2026



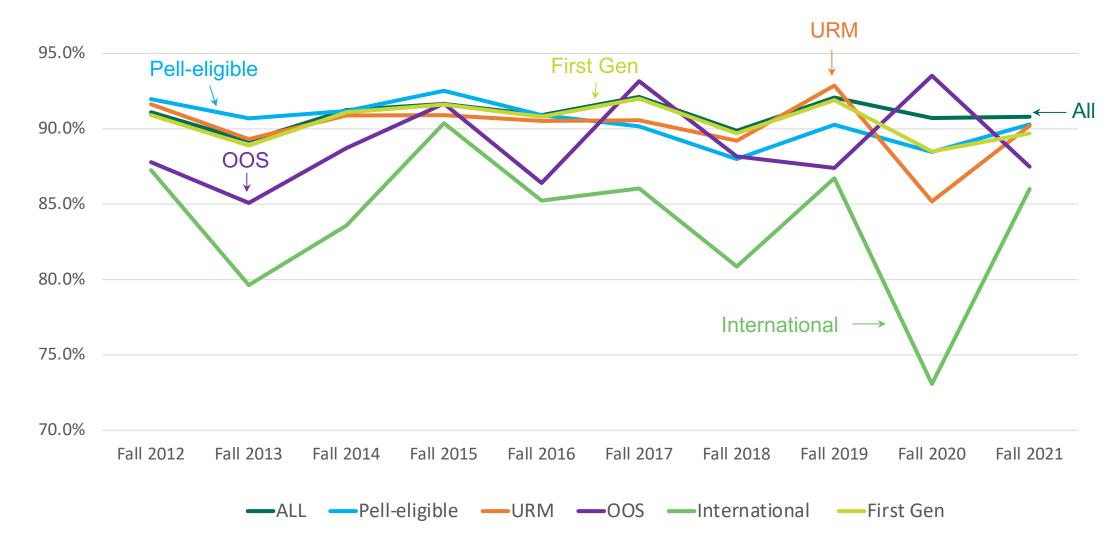


First-year retention rate over time



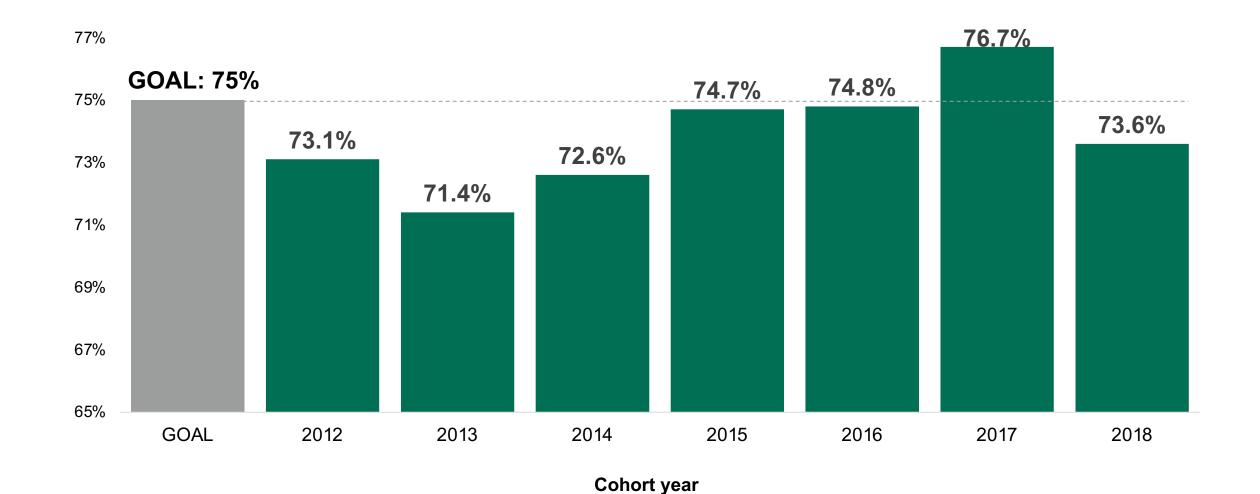


FTFT retention (%) vs entering cohort year



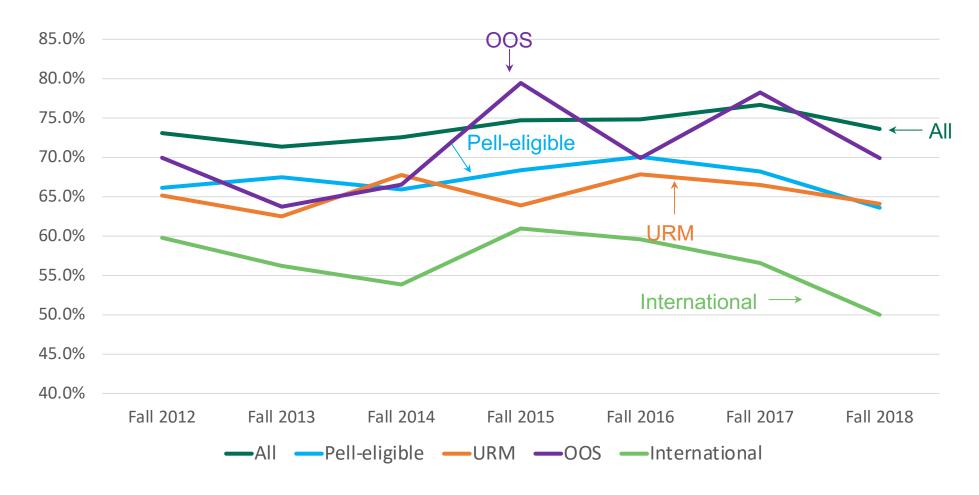


4-year graduation rate over time



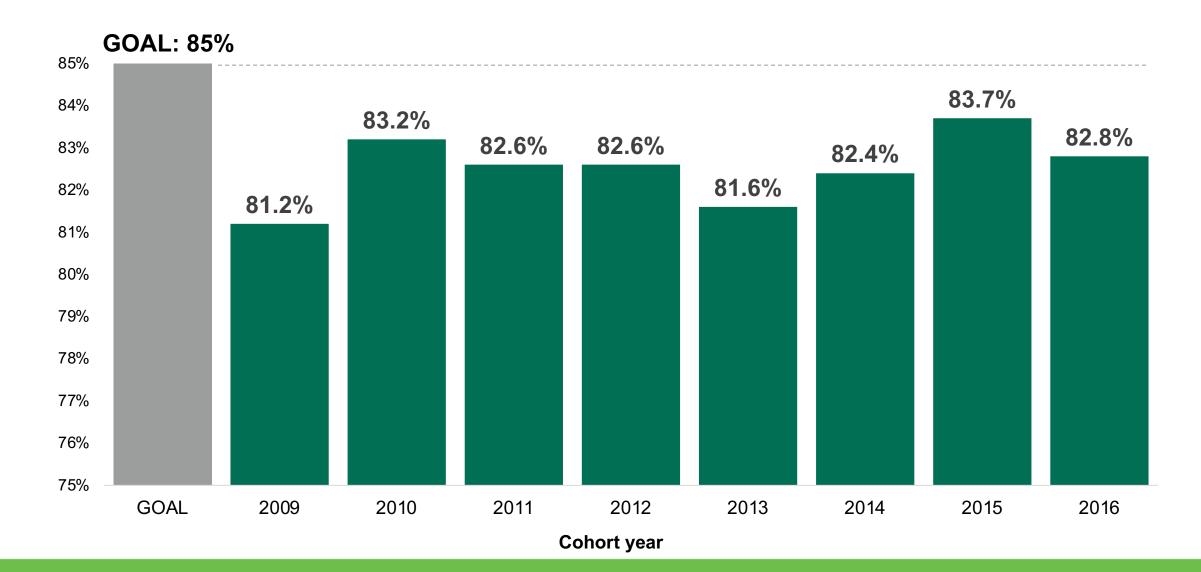


FTFT 4-year graduation rate (%) vs entering cohort year



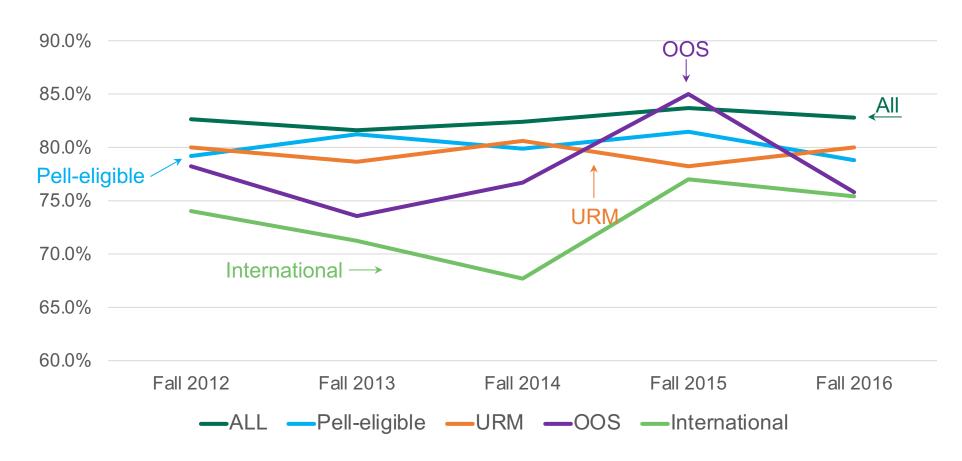


6-year graduation rate over time



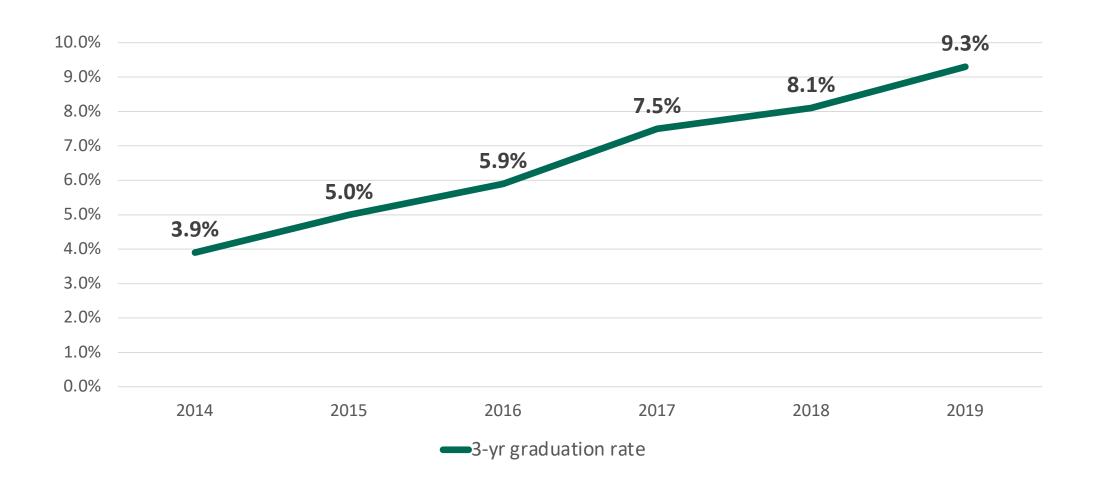


FTFT 6-year graduation rate (%) vs entering cohort year





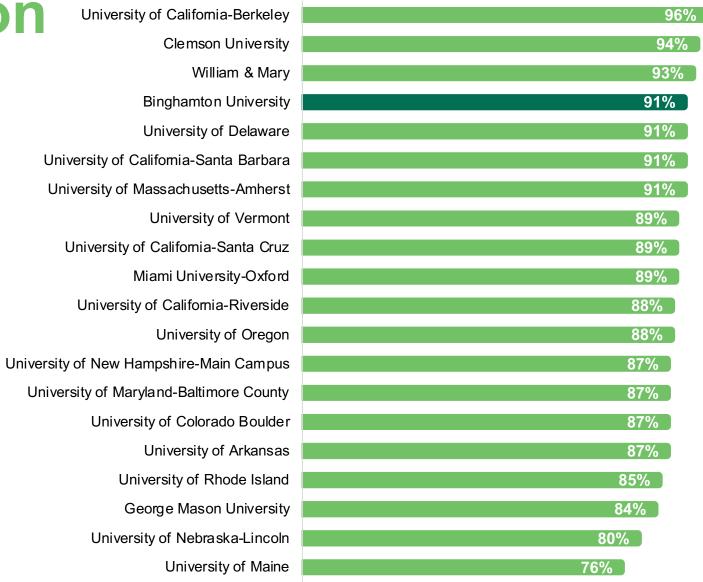
3-yr graduation rate over time





Peer comparison

Full-time retention rate in comparison to US NEWS Peer Institutions



Source: IPEDS Data Center



Peer comparison

Four-year graduation rate in comparison to US NEWS Peer Institutions

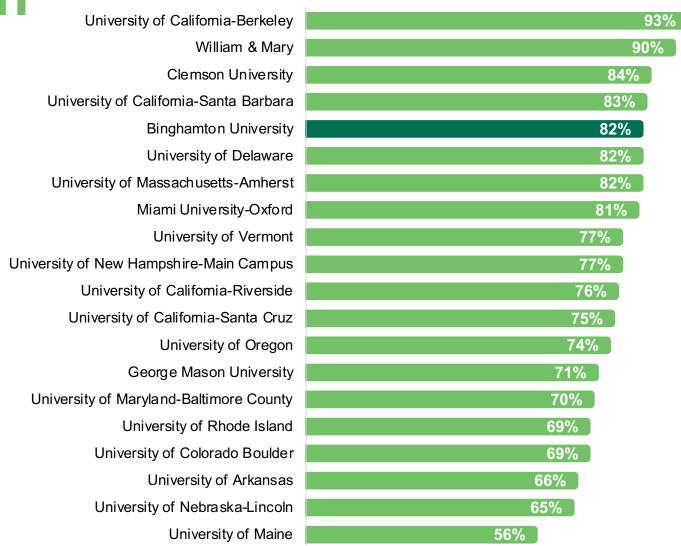


Source: IPEDS Data Center



Peer comparison

Six-year graduation rate in comparison to US NEWS Peer Institutions

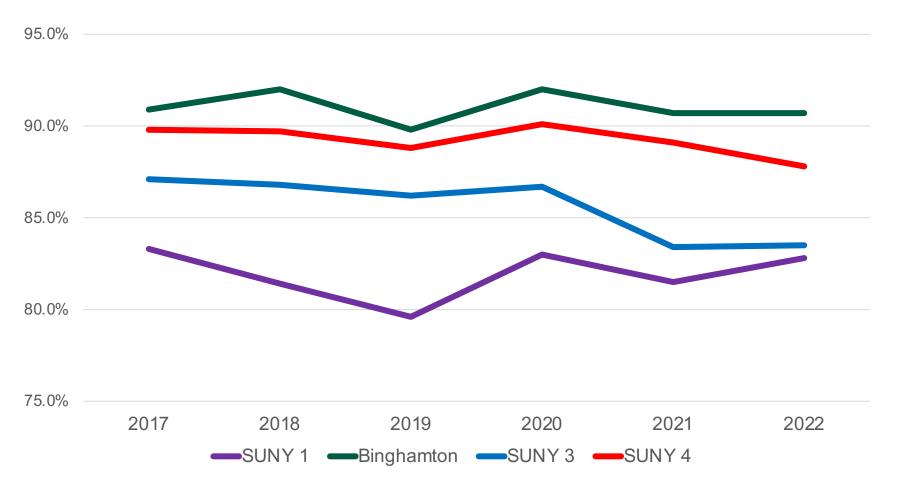


Source: IPEDS Data Center



SUNY Center comparisons

1-yr retention rates for 2020 cohort

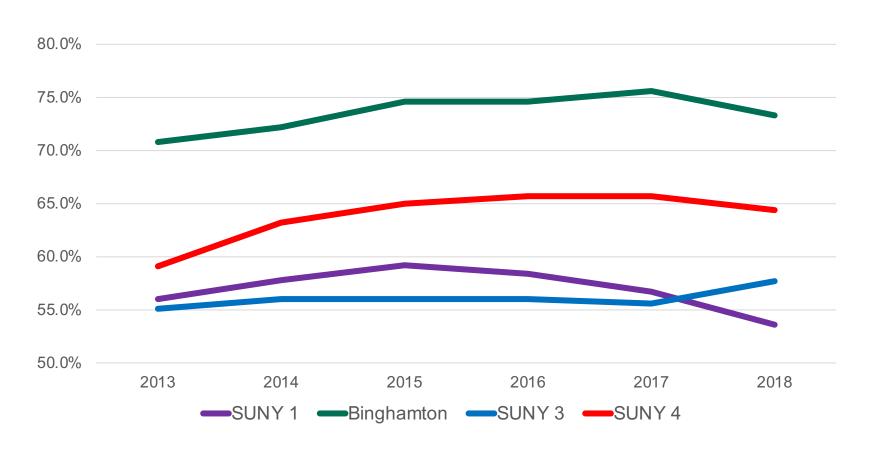


Source: SUNY BI

SUNY 2020 avg: 79.3%

B

SUNY Center comparisons 4-yr graduation rates

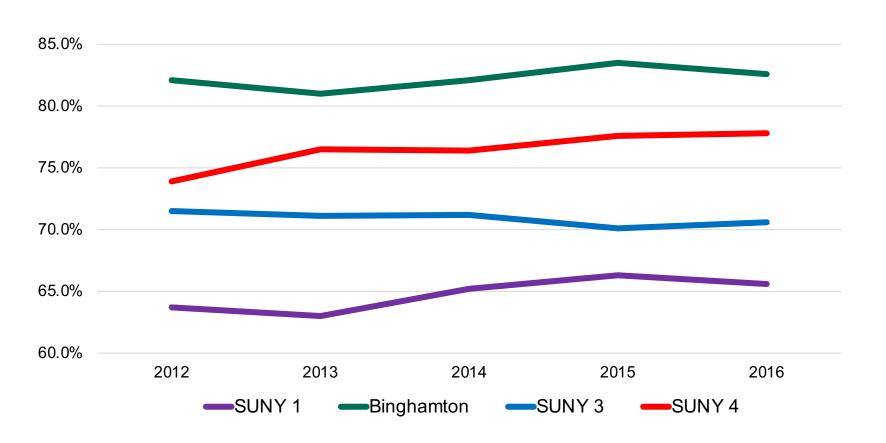


Source: SUNY BI

SUNY 2020 avg: 56.1%



SUNY Center comparisons6-yr graduation rates

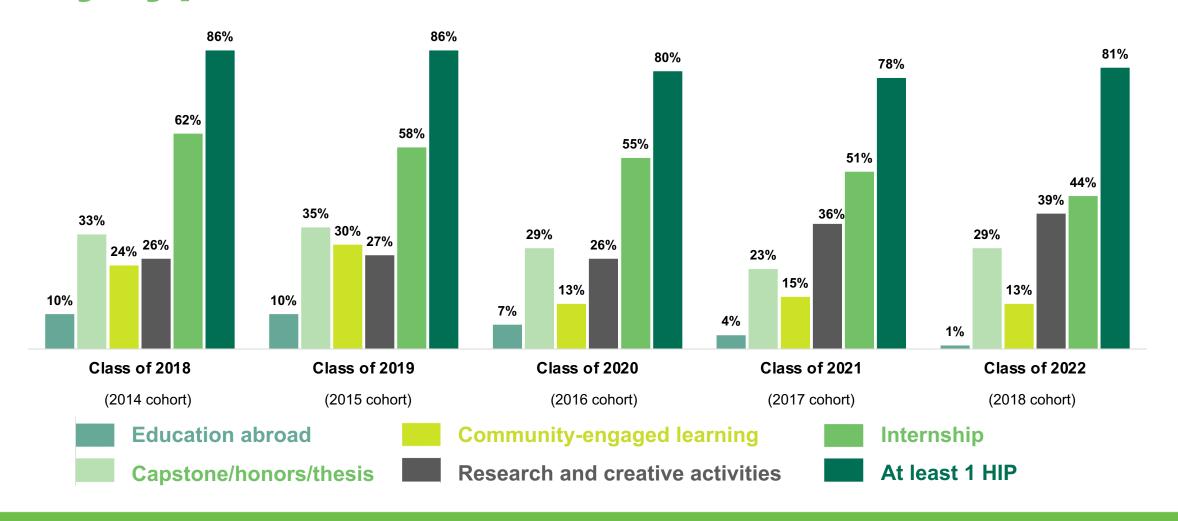


Source: SUNY BI

SUNY 2020 avg: 67.8%



High-impact practices (HIP) by type over time





Non-participants

19% of the class of 2022 did not participate in a HIP before graduating.

Non-participants were:

- More likely to be in Harpur College (88% of non-participants)
- More likely to be transfers and male
- Less likely to be student employees and attend University events
- Similarly likely to participate in student organizations

HIP participation rates for URM students were **similar** to rates for non-URM students

slightly less likely to participate in internships and capstones

Participation rate by school/college



Economics students account for over 20% of all non-participants and 25% of Harpur College non-participants



Student employment as a HIP

HIP components

- High expectations
- Investment of time and effort
- Relationships with faculty and peers
- Experience with diversity
- Teamwork opportunities
- Solving real-world problems
- Frequent, timely, constructive feedback
- Reflection

New Fleishman Career Center initiative

Core focus: skills students can gain and reflection

Student Employment Grants

SkillsSurvey tool

(career readiness skill feedback for students and supervisors to use)

Spring Student Employment Fair

Next phase:

Supervisor training, large group student trainings



















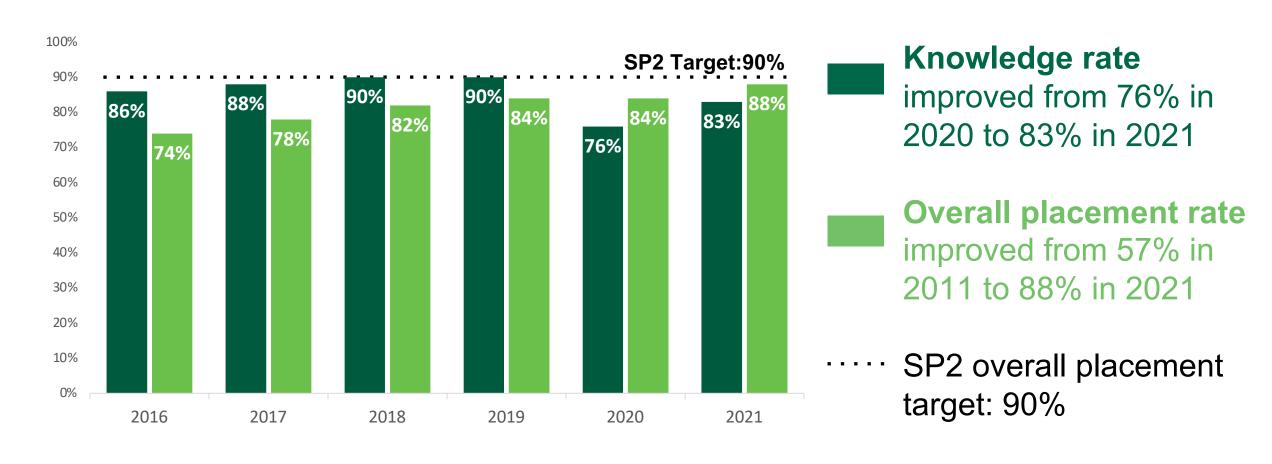






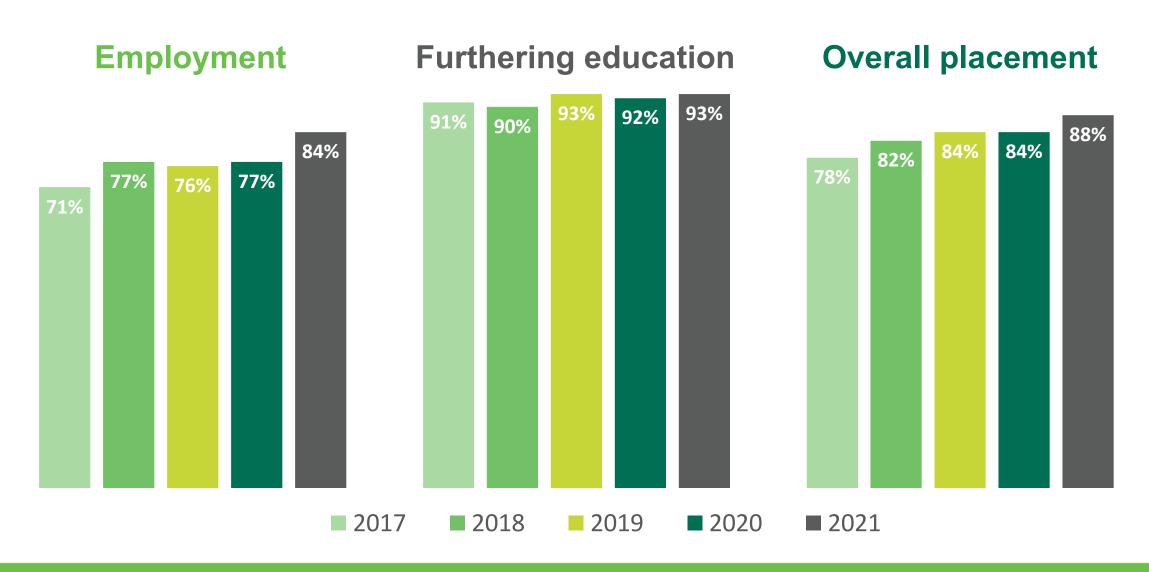


Knowledge and placement rates over time





Placement by type





SP2 health metric

Goal: Binghamton University will prepare students for success by providing opportunities for students to develop healthy lifestyles that support continuous and resilient well-being.













Student persistence

More than **three-quarters** of bachelor's degree students who have considered dropping out in the past six months cite emotional stress as the reason. That's a **34% increase** from 2020.

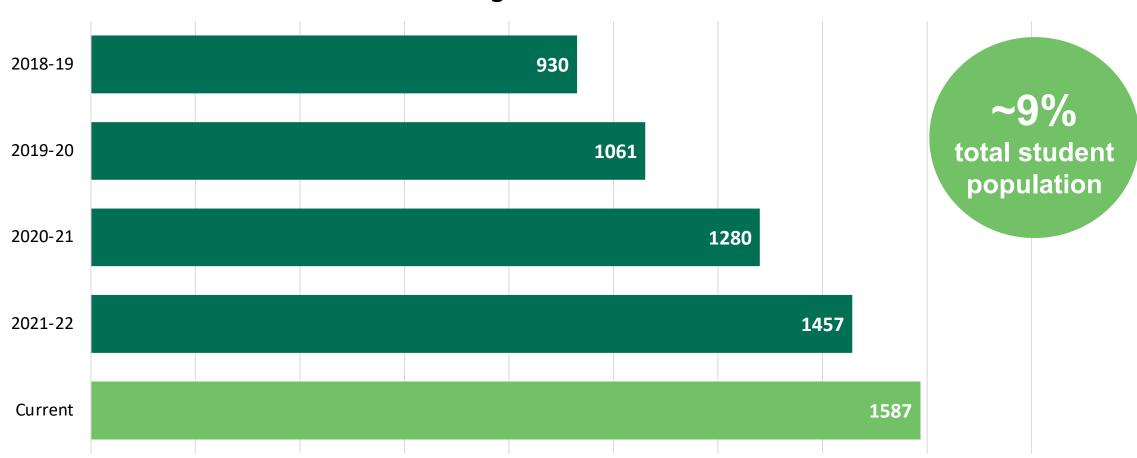
Which of the following describes why you considered stopping your coursework? Select all that apply.

	Bachelor's degree	Change from 2020	Associate degree	Change from 2020
Emotional stress	76%	+34%	63%	+39%
COVID-19	33%	-18%	33%	+6%
Cost of attendance	36%	+3%	31%	+6%
Coursework too difficult	34%	+17%	24%	+10%



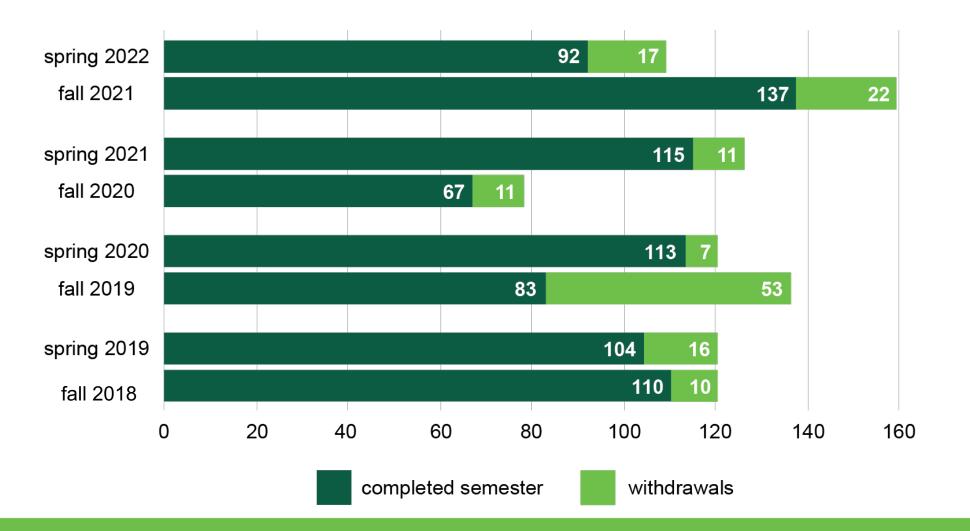
Services for Student with Disabilities Trends

Students registered with SSD





Students of Concern (SOC) committee case outcomes





Measuring success (return on investment)

- Change in approach to national benchmarking — moving from individual health status/practices to institutional culture around wellness
- Custom tool with cohort design
- Constructs of interest —
 Emotional well-being; social connection; supporting a culture of care; resiliency



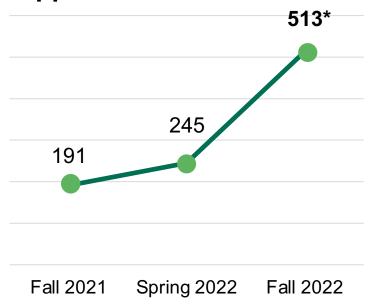


Reignite Road Map funds

Success Coaching

Professional and peer Success Coaches support student learning through personalized one-on-one appointments. We focus our empowering questions on the student's learning, who they are and how they have experienced campus.

Appointments held



*Does not include 400 additional Success Team appointments

Success Coaching partnerships

Individual appointments

- Student Records: Academic Success Program
- SOM: Transformational Leadership Program (course requirement)
- SOM: probation
- Watson: academic probation

Class assignments

- UNIV 101: 23 sections with assigned peer for each class
- HARP 201: 5 sections
- CDCI 200: 3 sections

Next steps:

- Engage all first-year students in success coaching services
- Promote success coaching from a growth perspective for students
- Expand offerings to student leadership development (i.e. Student Association, student employees)
- Continue to collect testimonial insights from participants



Reignite Road Map funds

UNIV 101 "Success Team" pilot

- Students registered for UNIV 101/103 had an assigned Peer Success Coach and Senior Peer Consultant for fall 2022 (23 sections)
- Fewer sections but 22% increase in enrollment from fall 2021
- 400 additional success coaching appointments (included an intro meeting, success coaching, strengths-based coaching and career coaching appointments)

"I really love the fact this class is offered to new students at Binghamton University. Coming into college is a very nerve-wracking thing to go through, as you are unaware of the expectations that will be placed on you as a student. However, being in this class definitely eased my anxiety towards this new environment and has helped me find my place here at Binghamton University." - UNIV 101 student in

FYPSC-linked section



Reignite Road Map funds

Fall 2022 Supplemental Instruction (SI)

Total session attendance: 1,380*

16 sessions/week in 8 content areas

BIO 113; PYSC 111, 220, 243; PHYS 121;
 CS 140, 240, 373

Feature: computer science partnership

- Development of four SI sessions
- CS recruits and pays position
- STS leads the training/logistics of SI leader

*Numbers are self-reported by students attending SI sessions.

Feedback from fall 2022 SI attendee survey:

"SI helped my grade tremendously. I attended the second session hoping to increase my grade from the first test and it clearly did. SI gave me the perfect way of studying, which I used for test three, and I saw an increase in that score as well."



Early Alert Initiative and retention implications for students

Probationary status as a key leading indicator





Graduation rates for students who have been on probation (excludes EOP)

First-year cohort	# in cohort	# on probation	Probation 4-year grad %	Overall 4-year grad %	Probation 5-year grad %	Overall 5-year grad %	Probation 6-year grad %	Overall 6-year grad %
Fall 2016	2,643	266	27.3%	74.8%	39.5%	81.6%	39.5%	82%
Fall 2017	2,673	261	26.5%	77.0%	35.3%	82.6%		
Fall 2018	2,909	219	17.3%	73.8%				

^{*}Probation was not calculated at the end of the spring 2020 semester



At-risk enrollment — spring 2023

Cohort	# in cohort	Probation (current or previous)	Anticipated attrition	% points lost toward 4-year grad rate
Fall 2019	2,896	198	148	5.1%
Fall 2020	2,859	211	158	5.5%
Fall 2021	3,083	175	131	4.2%
Fall 2022	3,106	158	119	3.8%

	Cumulative GPA between 2 and 2.5 with fall term GPA < 2.0
At risk of probation	150 enrolled / 29 not enrolled

- All first-time probation students in Harpur College are invited to the HARP program (successful completion leads to removal of the probation status)
- 164 students have scheduled appointments to meet with the new Academic Success Advisor within Enrollment Management



B-Successful: Early Alerts

Courses with raised alerts

5,430	Total alerts raised	Change from fall 2021 – 1,124 alerts
2,431	Kudos	-634 alerts
1,805	Medium level: Attendance or class participation concern, low quiz or exam score, late or missing assignments, etc.	+526 alerts
1,194	High level: In danger of failing – student not attending or poor course performance — overall decline in performance, etc.	-1,016 alerts



Early Alerts: Student information

Students who had (X) courses with a medium or high alert	0	1	2	3	4	5	
		•			_		
First-year	2,423	532	117	28	4	0	3,104





Early Alerts: Outcomes

	A/A-	B+/B/B-	C+/C/C-	D	F	W	Р
No alert				761	713		

Among the students who had no alert raised:

- 1,343 unique students received a D or F (288 first-year students)
 - 15 degree candidates
 - 279 students are on probation (89 first-year students)
 - 61 students did not enroll for the spring semester (19 first-year students)
 - 59 of these students were suspended after the semester
 - 88 students in good standing did not enroll spring 2023 (4 first-year students)



Going forward

Developing a teaching metric

- Measure teaching activities and course development using evidenced-based practice
- Leverage the support available at the CLT and other sources
- More comprehensive approach to improvement of teaching using student and peer feedback as well as self reflection
- Examples may include instructor "refresh" workshops on syllabus review, learning objectives, assessments, latest tech developments

Joint FSEC — Provost Office task force on teaching evaluation

- Useful and appropriate student feedback
- Delivery methods and response rates
- Challenges with bias
- Embracing the wide scope of teaching in various disciplines and instructional delivery modalities



SP2 Takeaways

- Binghamton compares very favorably to peers with respect to traditional measures of student success
- Binghamton is not immune to the national trend of post-pandemic decline in student outcomes
- Early identification of students needing support is critical to our success (probation can be "too late")
- We have developed a comprehensive suite of initiatives (academic support, experiential learning, health and well-being services)
- Broader engagement in early identification and steering students to support will
 determine our success in maintaining our position and meeting the even higher future
 goals we have set